



2023.10.12 HB2023

S Lee*, H.-J. Kwon, H.-S. Kim, D.-H. Kim, S.-P. Yun

KOMAC, KAERI

* shl@kaeri.re.kr

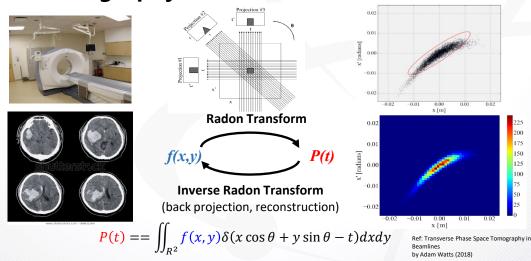
J.-J. Dang
KENTECH





Motivation

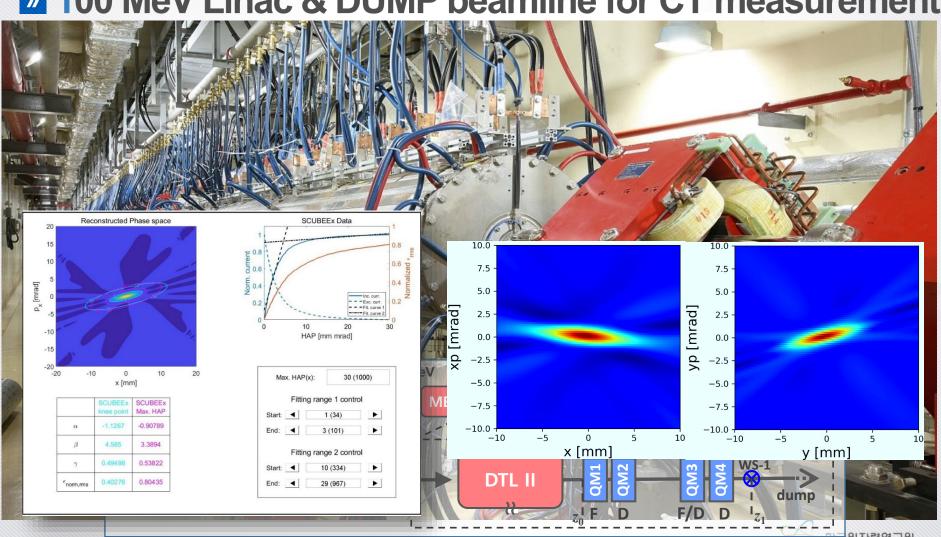
- Beam loss is a critical issue to be avoid in the high power proton accelerators due to machine protection from radiation.
- Nonlinear processes add higher order moments and cause halo and tail structures to the beam → Resulting in beam losses.
- We have a upgrade plan for our 100 MeV linac. For the stable operation of a high intensity accelerator and machine protection from radiation in the high power proton linac, we developed Computational Tomography (CT) method to characterize beams.



Preliminary Results on Transverse Phase Space Tomography at KOMAC Experimental setup



THAFP07
100 MeV Linac & DUMP beamline for CT measurement

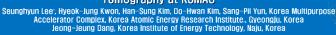


KAERI

HB 2023, Geneva, Switzerland, 2023.10.9~13

Preliminary Results on Transverse Phase Space Tomography at KOMAC

Accelerator Complex, Korea Atomic Energy Research Institute., Gyeongju, Korea

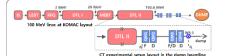





Introduction & Motivation

- · Beam loss is a critical issue to be avoid in the high power proton accelerators due to machine protection from radiation.
- · Nonlinear processes add higher order moments and cause halo and tail structures to the beam. It eventually causes beam losses
- · We have a 100 MeV proton linac which is planned to be upgraded for higher energy. For the stable operation and machine protection from radiation in the high power proton linac, we developed Computational Tomography (CT) method to characterize beams.
- CT method : a set of one-dimensional beam profile data (x or y) obtained under various strengths of a quadrupole magnet ightarrow two-dimensional phase space distribution (x-x' or y-y'). A filtered back projection algorithm is introduced to reconstruct the beam distribution in the phase space.


CT Experimental Setup and Method



- · Dump beamline is used for the reconstruction of the beam phase space distribution using the CT method.
- Rotation : first four quadrupole magnet (QM1~4)
- · Detector: a wire scanner (WS-1) in the beamline
- Magnet setting: QM1 = 60 A, QM2 = 50 A, QM3 = -110~110 A and $OM4 = 0 \sim 80 A$
- The wire scanner (WS-1) measures the beam profile in x and y for every setting of QM1~4 during the measurement. The beam profiles are modified by the elongation factors and the rotation angles set by the currents applied to the QM1~4.




- · Before the CT measurement, we performed the quad scan measurement to get the beam parameter at z0.
- · To obtain the required quadrupole magnet settings (QM1~4) for the
- CT measurement, we estimate the RMS beam width and rotation angle for x and y direction using the beam parameters at z0.
- · With the estimated magnet settings of QM1~4 we set in the CT experiment, the beams are rotated by about 180° both in x and y.



· We have developed a MATALB based post-processing program which evaluates a phase space reconstruction and a beam emittance using the Self-Consistent UnBiased Exclusion analysis (SCUBEEx) which reduces the effect of artifacts and negative

Result & Conclusion



- · The diagnostic method for the reconstruction of the beam phase space distribution in the (x-x') and (y-y') coordinates is developed using the CT technique at KOMAC.
- · The beam profiles in x and y are measured in the dump beamline of the 100 MeV proton linac at KOMAC.
- The beam distribution in the phase space is reconstructed by the filtered back projection algorithm and the set of the beam profiles measured at various rotation angles set by the quadrupole magnets
- · The horizontal and vertical emittances of 100 MeV proton beam are evaluated from reconstructed beam distribution in phase space using the SCUBEEx method.

Acknowledgement & Reference

This work was supported through KOMAC operation fund of KAERI by the National Research Foundation of Korea (NRF) grant funded by Ministry of Science and ICT, the Korea government (MSIT) (KAERI-524320-23).



For more details, please visit my poster, THAFP07.

THANK YOU

